

## WAVERLEY BOROUGH COUNCIL CONSERVATIVE GROUP

C/O The Council Offices The Burys Godalming Surrey GU7 1HR

# SUBMISSION TO THE LOCAL GOVERMENT BOUNDARY COMMISSION BY THE WAVERLEY BOROUGH COUNCIL CONSERVATIVE GROUP MARCH 2021

The Conservative Group of Waverley Borough Council have considered the current review of the size of the Council carefully and have concluded that the Council should **remain at the current size of 57** members. The reasons are set out below.

### <u>History</u>

Waverley was formed in 1974 from four councils serving the area, Hambledon Rural District, the largest plus Godaming Borough, Haslemere Urban and Farnham Urban District Councils. The only common factor was geography and the position of those councils in the shire county of Surrey. It is the largest and most rural district in Surrey and has little in common with most other Surrey districts.

A boundary review in implemented in 1999, found no need to change the number of councillors, but some boundaries were changed. The Boundary Commission visited Waverley at the request of the administration in 2013 and advised any reduction would be so small that change was not sensible and would incur unnecessary expense that would exceed any saving.

#### Current Council

The Council consists of 57 members, with good representation in the towns and a spread of members representing the villages and rural areas.

The district is fully parished except for a small area, but the Town and Parish Councils' only statutory duty is to provide allotment gardens, under the Allotment Act 1908. Parish members **do not** relieve Borough members of statutory duties such as Licensing and Planning. Parish Councils do not provide services such as Housing, Environmental Health, Planning or waste collection. To suggest that parish members relieve Borough members of work is incorrect.

The Council is run on the strong leader model, with the associated committees Audit and Standards. Under normal circumstances, (not Covid-19) the Council has four—area planning committees, and a Joint Planning Committee for major applications (over 25 dwellings). It has a statutory Licensing Committee including sub committees for hearings and, following a detailed review in 2016, four Overview & Scrutiny committees (Community, Environment, Housing and Value for Money & Customer Service). No plans to change this structure have been put to Council.

Waverley also has nine members appointed to the Surrey County Council Area Committee, with voting rights on traffic and highway matters.

#### **Representation**

There is little natural connection between the main towns or the towns and villages which are spread throughout the Borough. Current representation favours the towns as members from Wards in a town often work together, but the villages are obliged to rely on their local representation, in either single or two member Wards often covering more than one village. Any reduction in representation would have a greater effect on villages and remove local input.

In a survey of current members of the Council 31 councillors considered it about right or too small, whilst only 14 considered it too large. Experienced members know that email has made the workload much greater. It is now commonplace for both the public and organisations, to use email to send long messages to all members, something that was much less frequent when it was necessary to use mail for such representations and thereby incur significant postage costs.

### **Conclusion**

Any reduction in councillors would have an adverse effect on the representation of the villages of the Borough, with artificial areas created to fit the numbers, and a reduction in the quality of local leadership. We therefore agree with the review of 1999 and Boundary Commission advice of 2013.

We recognise that single member Wards can place excessive workloads onto the member concerned or leave a Ward unrepresented if the member is indisposed. We therefore suggest that the Borough should consist of two member Wards, with one exception, as 57 will leaves one single member seat.

We suggest that:

(1) the two Haslemere three member Wards should be returned to the pre-1999 boundaries, with three two member Wards;

(2) Cranleigh East be joined with Ewhurst, and split into two Wards with two members each;

(3) Blackheath and Wonersh should be joined with Shamley Green to form a two member Ward; and

### (4) the total number of Councillors remain the same at 57.

Yours sincerely,

### The Waverley Borough Council Conservative Group :

Cllr Julia Potts	Leader Waverley Conservative Group	Frensham Dockenfield & Tilford
Cllr Carole Cockburn	Farnham Bourne	
Cllr Steve Cosser	Godalming Charterhouse	
Cllr Kevin Deanus	Alfold, Cranleigh Rural & Ellens Green	
Cllr Simon Dear	Haslemere East & Grayswood	
Cllr Patricia Ellis	Cranleigh West	
Cllr David Else	Elstead, Brook & Thursley	
Cllr Jenny Else	Elstead, Brook & Thursley	
Cllr Jan Floyd- Dounglass	Witley & Hambledon	
Cllr Michael Goodridge MBE	Blackheath & Wonnersh	
Cllr John Gray	Chiddingfold& Dunsfold	
Cllr Val Henry	Ewhurst	
Cllr Chris Howard	Shamley Green & Cranleigh North	
Cllr Peter Isherwood	Hindhead	
Cllr Anna James	Chiddingfold& Dunsfold	
Cllr Robert Knowles	Haslemere East & Grayswood	
Cllr Peter Martin	Godalming Holloway	
Cllr Stephen Mulliner	Haslemere East & Grayswood	
Cllr Trevor Sadler	Witley & Hambledon	
Cllr Richard Seaborne	Bramley, Busbridge & Hascombe	

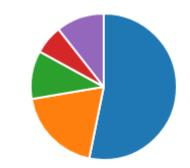
Leader of the Waverley Conservative Group, Cllr Julia Potts. Tel: 07977 443394. E-mail <u>Julia.Potts@waverley.gov.uk</u>

# Boundary Commission Council Size Submission Survey

47 Responses 53:29 Average time to complete Closed Status

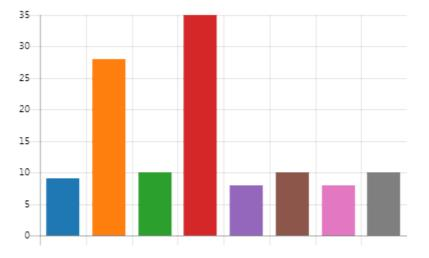
1. How long have you been a Councillor with Waverley Borough Council?





## 2. What Waverley Committees/working groups/boards etc do you belong to?

Executive
O&S Committee
D&S Committee
Licensing and Regulatory Com...
Planning Committee
Audit
Standards
Local Committee
Other



3. In addition to your role as a councillor, what other special responsibilities do you undertake within the Council?





4. Are you a member of another council?





5. Have you been appointed to represent the Council on any outside bodies?



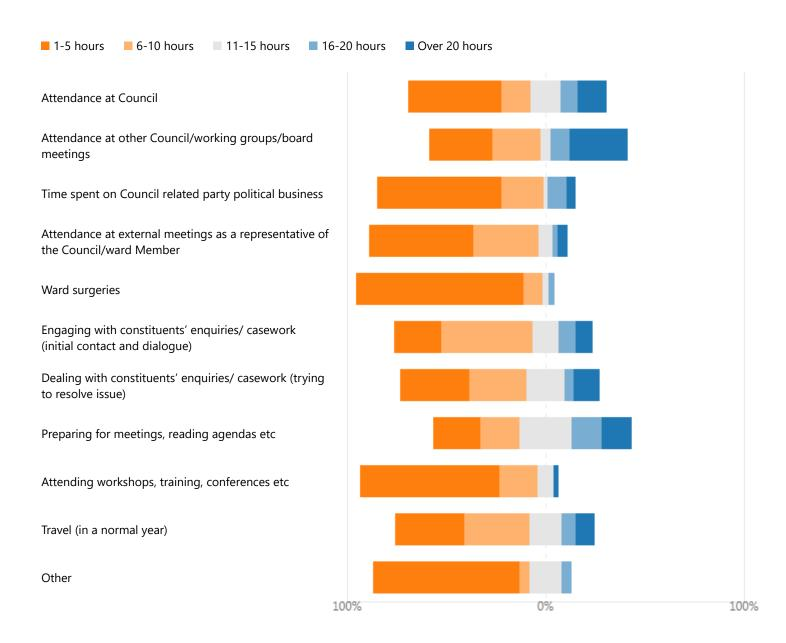


6. If yes, please list the organisation and role



Latest Responses

7. On average how many hours per month do you spend on Waverley Council (and council related political) business?

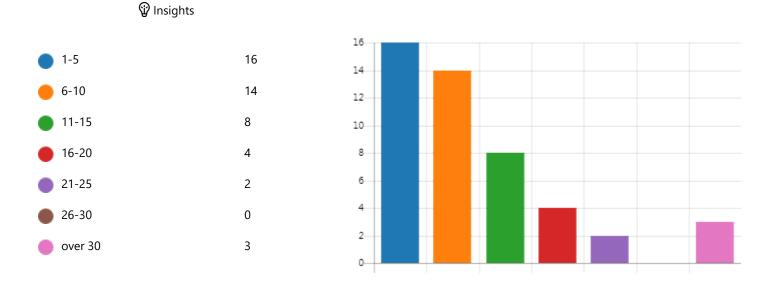


8. If you selected 'Other', please state the type of Council/political business below.



Latest Responses
"Writing papers and reports."

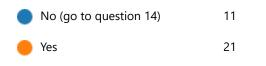
9. How many constituents' enquiries/cases do you deal with, on average, per month?



10. Is the time you spend on council business what you expected when you became a councillor?



11. For those members who stood between 2015- 2019 or earlier, has the time you now spend on Council business increased?





12. What do you think is the reason for this?

Latest Responses "more need" 13. What aspects of your duties have increased the most?

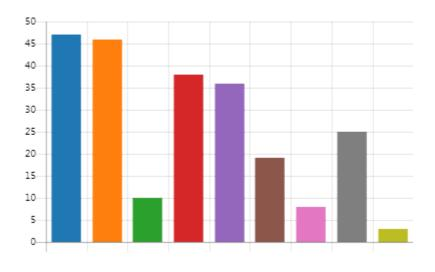
20

Responses

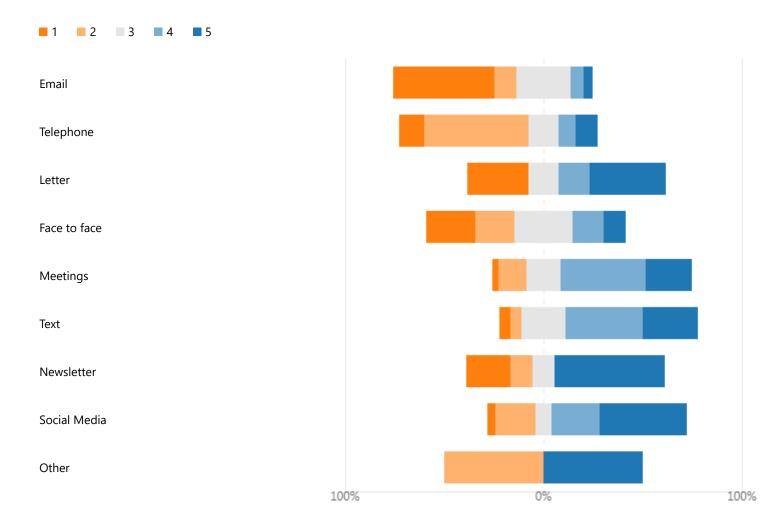
Latest Responses "more case work"

14. What methods of communication do you use when engaging with your constituents? (Please select any that apply.)

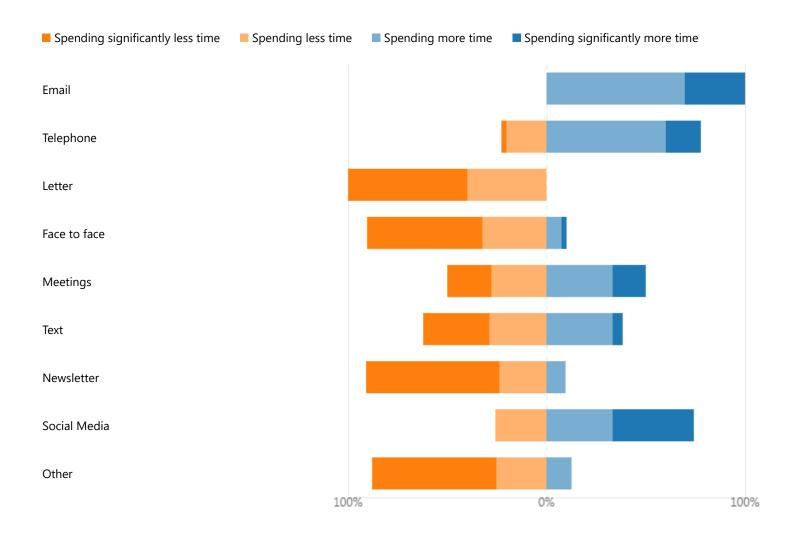




15. What is your preferred method of communication? Please select your top 5 only and rank them in order with 1 being the most preferred.



16. Have you noticed any significant change in the amount of time you spend communicating via each of these methods in the last 12 months?

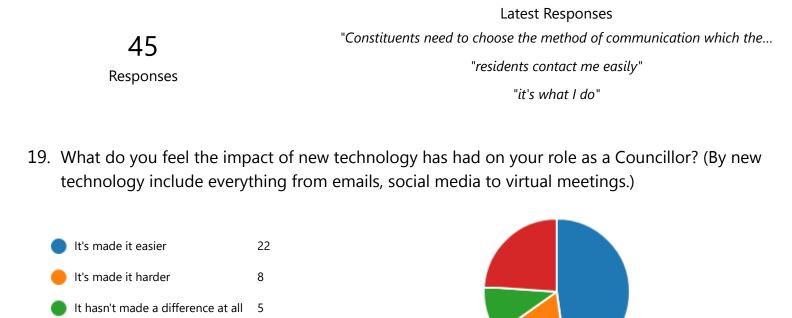


17. Do you feel the balance above is right for you to communicate effectively with your constituents?






### 18. Why do you think this is?



20. If you answered 'other' please comment.

11

2



12

Responses

🔵 It is too small

Other



Latest Responses

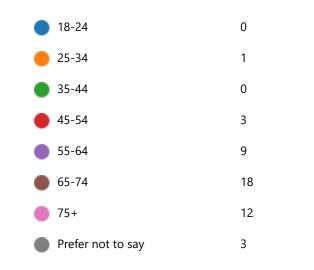
22. Looking forward to the next 15 years, what would you consider to be the right number of Councillors?

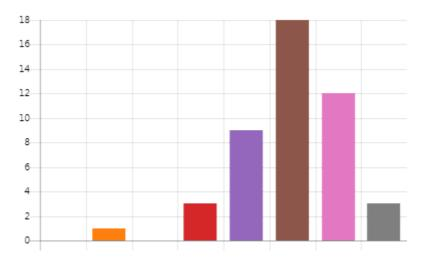
45 Responses 23. Is there anything else about your experience as a Waverley Borough Councillor that might be

relevant to the Council's submission on Council size?

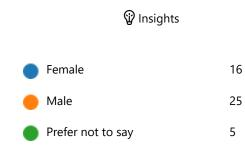
	Latest Responses
36	"All (or almost all) wards should be a similar size and should be multi
Responses	" <i>no</i> "
Responses	" <i>no</i> "

24. Equality Monitoring Questions Whilst the following questions are entirely discretionary they are helpful to be able to contextualise the responses in relation to the following protected characteristic groups.



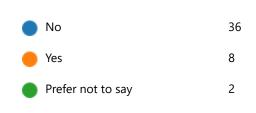


# 25. Gender





26. Do you consider yourself to have a disability or long-term condition?





# Q11. For those members who stood between 2015- 2019 or earlier, has the time you now spend on Council business increased? Q12 If yes, what do you think is the reason for this?

As an O&S Chair I have to attend pre-meetings and two associated boards.

Others not willing to do the work

Getting to know the role better - plus too long meetings with a lot of waffling, but few decisions

Social media, increasing planning pressures, greater expectations of public, less respect for people in public office

Joined the Executive; became Group Leader

Greater regulation and planning complexity requiring greater preparation time for meetings and in dealing with some constituent's queries (especially planning). Covid

Greater expectation by residents, more complex cases within communities, and the complexity of finances in the current climate. Also Dunsfold Park is a huge burden on ones time

Better known locally. The role is definitely more demanding and residents expectations are greater but the situation at the moment is very different to what had become the norm and it is difficult to know how it will evolve as we return to some sort of normality.

Easier access, better means of communication, raised awareness of local issues

Committee meetings Longer, Council longer, New regime running Council more active residents

COVID. And the need to be engaged more fully with my work

Now on the Executive

People are more aware and require help and advice

Yes, role changed from backbencher and sole member of my party to exec member with a 15 member group.

Taking on more responsibilities, increase of social media activity making me more accessible to residents, generally the amount of work the council is undertaking. More, longer meetings

Emails have made us all more accessible to each other, councillors, constituents & officers. Texts to lesser extent.

More issues need attention

more need

# Q13. What aspects of your duties have increased the most?

Additional meetings
Meetings and research/preparation
Prep for meetings, online and resident contact
Case work and being more accessible via social media. Use of email, rather than all decision being taken at Committee meetings
meetings internal and external and leading the Council
Residents enquires
Dunsfold park and planning in general. More applications, with greater impact on the countryside. These need more research etc
Listening to residents and sometimes signposting but regularly trying to find answers relating to County Council issues.

Dealing with the public on a daily basis. Email traffic preparing for meetings, planning resident issues / enquiries referral from MP Contact with officers Working with Officers Planning and Unsocial behaviour All - as the leadership role has a higher profile, all forms of engagement have also increased. Meetings and casework, as well as background reading Attending more meetings for a longer time. Casework and briefings/training.

Looking at consultations eg LLF part of Farnham Infrastructure Programme more case work

Q18. Why do you think this is? (What aspects of your duties have increased the most?)

Because I am prepared to work hard to assist my residents to get a fair treatment if they have a complaint by listening to them and acting as their ambassador I am to find answers for them when things are not clear in the confusing world that is Local Authority

I don't think the above questions are well formulated. The right balance depends on the prevailing issues and problems. And lockdowns have completely distorted how things are done over the past 10 months.

Lack of time

No complaints!

I use the same type of communication used by my constituents

I think personal response is important

Can't see people face to face and zoom meetings are not as effective COVID-19 has changed the game.

relatively small change from previous year - above mix works well

Too many different channels of communication. Emails and social media create more emails and social media...and misinformation. At meetings misinformation is corrected immediately.

It seems to work - constituents happy and Council working well

Concerns over the Pandemic Virus and for Constituents therefore not being able to meet their Councillor in person.

Social Media, Telephone and Email are instant and people want answers quickly It corresponds to what most of my constituents prefer.

Replying to enquires straight away

We need to engage local residents on the doorstep - difficult to do this year Question 17- I suggest that it is not appropriate for me to judge this

Responsibilities are shared with co Ward Councillor, using our different skill sets Generally good feedback from residents

Residents contact when they need to

I feel that there is less positive contact with residents. During the current crisis the type of enquiry from residents has changed and is more likely to be a complaint. People are generally tired and dispirited and less inclined to think about the operation of the Borough Council. I am not a supporter of social media and if I do

engage in a matter of factual info such as burst water mains etc I would not identify myself as a local councillor. n discussion I do not normally say that I am a local councillor do rather than

I much prefer to visit a constituent who has a problem so I can see the issue for myself in context rather than cover it on zoom or selected photos.

Matters get resolved

Contact details readily available - assorted methods, depending on residents' needs

Covid means face-to-face is not really possible. Virtual meetings are potentially easier and quicker than real ones but depend on access to technology.

Most resident issues are individual and it reflects what they want - moving away from zoom will increase time spent

Face to face group meetings not possible,

There is nothing to compete with face to face communication. Zoom doesn't do it for me

Seems to work

Useful to have written record of matters raised

Still accessible

Less time travelling, more readily available

Covid

Although this year skews meetings in person to nearly zero, I have long tried to be active on other media and this has not really changed much (other than volume) More people are using mobile devices to contact ClIrs and response timescales are much quicker, good for catching issues before they become a bigger problem.

Time pressures

Absolutely not. Covid19 has forced me to communicate in different ways which are far less effective than face to face contact, i.e face to face and site meetings and not always desirable. Face to face meetings are an extremely important part of the work as a ward councillor. There is far more to be understood when communicating with people from personal contact.

I am able to communicate at a suitable time to me.

Covid has stopped us meeting our constituents face to face.

Council doesn't actively engage with the community

Remote meeting via Zoom have increased

it's what I do

residents contact me easily

Constituents need to choose the method of communication which they prefer - and councillors should respond to that.

Q20. If you answered 'other' please comment.

It has made communication easier but responding effectively is more demanding. Nothing to compare it with

Email has made it much easier and I am more used to virtual meetings. Having been 'trolled' on a social media site and more directly as a result I do not wish to engage on social media but recognise that this is not beneficial to my role as a councillor or helpful to my residents.

Each new tech adds to the possibilities, but also to the complexity, and can divide people into groups according to access, age, preference, capability. It means managing communication is more complex and requires more skills.

Facebook and emails have increased the communication with residents - still require visits to see problems and dealing with older residents

Made things easier sometimes, but not all residents are familiar with the technology Being easier to contact is better for residents / engagement but that does tend to contribute to a feeling of always being 'on'

It's different, the role has changed, it's far more public and it's much easier to keep in touch with residents. My casework has definitely increased but equally I can quickly deal with queries and help more people through social media. Through being more accessible you naturally get more queries.

My view is this is mixed. In many ways people now expect a rapid response and are more demanding. They want immediate answers to everything. As a result it can at times become overbearing. People find it acceptable to be abusive and unpleasant via e-mail and social media whereas in face to face situations they would not behave in this manner. In my view this is very counter productive. Less personal.

Q22. Looking forward to the next 15 years, what would you consider to be the right number of Councillors?

Same as now
The current number is broadly right though building in Cranleigh, Dunsfold Park and Farnham will need some adjustments to be made. The issue in some places has more to do with the calibre and commitment of members than how many there are.
57
50 Difficult to find good
Between 38 and 45
58
45-50
Fewer
48
Hard to predict but we know we have granted planning permission for a lot more housing including the development of a new town at Dunsfold.
44
56
45 - 50
The same to preserve adequate community representation in the villages and other areas outside the four main settlements.
57
From my limited experience, existing numbers seems to give a sensible balance- although the Villages appear to be somewhat neglected at times.
possibly more due to increased number of residents due to housing policy
the same, as large developments are built out ie Dunsfold Park, Milford Golf
Course will require an increase in certain areas As now
62
Waverley is a very diverse Council, with 3 towns, 1 large village and 12 or more
villages, the later mostly in the green belt and ANOB. The issues and agendas

important to the different areas are significant so many decisions have to be
compromises but its very important that there are balanced voices representing
the different interests and neither the towns nor the villages are are able to
supress the interests of the other.

About the same in view of the number of villages

It will depend on any change to responsibility after any future re-organisation 45 - 60

40-50

The same especially in the rural areas like mine with two Parishes and area covered - population increasing by 10%

about 57 as now,

Status quo. If it ain't broke don't fix it.

50

57

48 57

We need more effective Councillors. If that means fewer ineffective Councillors then so be it, but we don't need fewer ineffective Councillors per se.

48

44-48

45-48

Current numbers are about right to provide the correct coverage for committees and ward work. It is crucial that the needs and issues within the villages are represented and can be managed effectively.

48

57 for next 10 years but needs to be reviewed in relation to new housing if our quota is delivered!

No should be larger with the proposed planning of large housing developments all over the Borough.

57

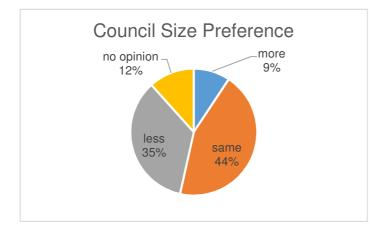
Same as now

2 per ward works well

as now, 2 per ward

51

Table of responses to 'Looking forward to the next 15 years, what would you consider to be the right number of Councillors?'



Option	Number of responses
58 or	
more	4
57	19
56	1
51	1
48	4
44-48	1
40-50	1
45-50	2
45-48	1
45-60	1
38-45	1
44	1
less than	
57	1
No opinion	5
Total	
responses	43

Consolidated	Number of
options	responses
58 or more	4
57 – same	19
56	1
51	1
40-50	10
38-45	1
45-60	1
Less than 57	1
No opinion	5
Total	
responses	43

Q23. Is there anything else about your experience as a Waverley Borough Councillor that might be relevant to the Council's submission on Council size?

Of course the amount of development we will see will mean a lot more residents Rural and urban (large village in my case) wards bring different challenges. So not all wards are equal. I would suggest that a predominantly urban ward should contain more residents per councillor that a rural ward.

Difficult to find enough good hard-working cllrs to share the workload

Depends on possible local government reorganisation in Surrey with creation with one or more unitary authorities

Full Council is very unwieldy in size and a number of councillors are therefore unable to contribute to debate.

I have seen committee sizes increase from previous councils by about 20per cent for no obvious reason

Waverley Borough is still a very rural borough and village communities are very parochial and like their Councillors to be living in their area. I am also a parish councillor and our area covers three villages...even here we have to operate on a village by village basis as people wont volunteer or engage above village level. If a councillor had a wider area to cover they would struggle to get the engagement with their residents.

In my experience generally WBC works very well with its current number of Councillors.

Planning issues seem to matter highly to Waverley residents who contain a significant number of highly able, articulate and wealthy people who are willing to

campaign for their views to be heard and acted upon. In recent years, WBC has been involved in several judicial review proceedings.

The current COVID pandemic makes it impossible for me to answer this- we are not in normal times.

A requirement to future proof the establishment. I could go from a single member ward, to a single member ward with the largest number of houses and residents. Rural make up is import to note this is not a metropolitan area

Waverley is geographically a large rural area with 4 main centres and very different communities. With the huge increase in housing requirements some wards, including my own, would benefit from an increase in the number of councillors.

For 4 years I was planning portfolio holder developing the local plan and coordinating with some neighbourhood plans, this was effectively a full time job. Having another Councillor to help with the ward business was essential.

The quality and motivation of borough councillors are both more important than the quantity. The executive system can be wasteful of the talent on the back benches.

The council is not as representative as it could be. The age profile does not reflect that of the Borough, nor does the socio-economic grouping. A larger number of Councillors might allow for shared workloads so that those in fulltime employment can become Members. We should also consider setting up a Youth Council (if it doesn't already exist) to allow those in full time education to have a say on issues and ensure their voice is heard. The capability, commitment and interest of Members varies widely. The existing skillsets and experience of Councillors is not necessarily used to the best advantage. There are no qualifications, assessments or performance measures, no mentoring and little individual guidance for new Councillors to try to ensure that they can contribute most effectively.

Consequently, the number also needs to allow for this variation in ability and inefficiency in selection. Finally, the intrusion of party politics into the Council seems largely detrimental and unhelpful, and may impede (or excuse) individuals from thinking for themselves.

Committee size

Brexit, Local Plan, NP and Covid have greatly mobilised residents who are more demanding and active and will remain so - more older people are using emails and younger people are taking a local interest especially green issues Impact of Redmond report may affect number of Councillors if Audit committee cannot have O&S members

Being a councillor is not it is not a numbers game it's about the quality and integrity of the councillor - being there to truly represent one's territory

Residents need access to enough cllrs who have time/resources to handle their enquiries

In a large urban area a single Councillor would be unable to carry out their duties effectively. I spend approximately 30-35 hours a week on Council work, as I am retired this is a workload that is acceptable in a two Councillor ward. Sadly younger people of working age are unable to give the amount of time to adequately cover the work

Size is not the issue. The Council needs to be effective and efficient. To be so it needs to be resourced appropriately: democratically and otherwise.

its a difficult balance because the rural / large / dispersed geography of the borough tends to need more councillors to adequate serve residents (and adding

to that, the more urban areas are going in population). - but it then leads to essentially 'finding work' for councillors with a preponderance for more committees (and quality suffering from that too). I think it needs to be a little smaller but also a rebalance a little toward the urban areas.

This is not about the number of Cllrs but about the amount of time they are able or willing to invest in the role. With technology the role has definitely changed and the numbers of Cllrs needed should reflect this. Think it would be reasonable to review 3 member wards as well as representation in rural areas.

Wards that have more than one member!! As a single ward member it's clear what's going on, hard work but not diluted with political preference. I would also like to say that my submission if requested a year ago would not be the same as it is now. A year ago I easily spent 30 to 40 hours a week on council related business, the new political climate, poor management appointing member/I to committee and Covid has all impacted. What was once a demanding, time consuming role is no longer, that's not due to less work, it's due to the political status of the council and lack of fairness and a new political culture that puts experience to one side in exchange for an unhealthy insatiable appetite for control.

I have moved from a Town ward to a village ward and it is only now as a representative of 4 villages that I have fully understood the level of work expected by the parish councils who work extremely proactively and quite rightly have high expectations of their Waverley ward councillor representatives.

Geography of Waverley is key factor in appropriate number of councillors. See separate sheet attached.

I think that this is not the right time to be discussing this during these difficult times. As we can't see our constituents and be as pro active due to the lockdown. The overloaded planning system that is designed to fail.

All (or almost all) wards should be a similar size and should be multi-member wards, as this enables younger councillors who work full time to be supported by councillors who have more time on their hands.

## WAVERLEY BOROUGH COUNCIL WARD ANALYSIS

		Current population				
			Residents			
		Voters	Residents	per voter	Cllrs	
	Cranleigh					
1	1 Cranleigh East	5,251	6,647	1.27	3	
2	2 Cranleigh East					
3	3 Cranleigh East					
4	4 Cranleigh West	3,447	4,756	1.38	2	
5	5 Cranleigh West		44.400	4.24		
		8,698	11,403	1.31	5	
	Farnham					
6	1 Bourne	3,332	4,410	1.32	2	
7	2 Bourne					
8	3 Castle	3,457	4,741	1.37	2	
9	4 Castle					
10	5 Firgrove	3,327	4,655	1.40	2	
11	6 Firgrove					
12	7 Hale & Heath End	3,399	4,432	1.30	2	
13 14	8 Hale & Heath End 9 Moor Park	3,999	5,391	1.35	2	
14	10 Moor Park	3,999	5,551	1.55	2	
16	11 Shortheath & Boundstone	3,279	4,272	1.30	2	
17	12 Shortheath & Boundstone	,	,			
18	13 Upper Hale	3,192	4,111	1.29	2	
19	14 Upper Hale					
20	15 Weybourne & Badshot Lea	3,586	4,380	1.22	2	
21	16 Weybourne & Badshot Lea					
22	17 Wrecclesham & Rowledge	3,614	4,776	1.32	2	
23	18 Wrecclesham & Rowledge	31,185	41,168	1.32	18	
		51,105	41,100	1.52	10	
	Godalming					
24	1 Binscombe	3,147	4,061	1.29	2	
25	2 Binscombe					
26	3 Central & Ockford	3,889	5,057	1.30	2	
27	4 Central & Ockford	2.010	4 2 4 4	1 40	2	
28 29	5 Charterhouse 6 Charterhouse	2,819	4,211	1.49	2	
30	7 Farncombe & Catteshall	3,803	5,049	1.33	2	
31	8 Farncombe & Catteshall	5,805	5,045	1.55	2	
32	9 Holloway	3,372	4,451	1.32	2	
33	10 Holloway	- , -	<b>,</b> -			
		17,030	22,829	1.34	10	
	Haslemere					
34	1 Hindhead	3,335	4,595	1.38	2	

35 36	2 Hindhead 3 Haslemere East & Grayswood	5,189	6,706	1.29	3
37	4 Haslemere East & Grayswood				
38	5 Haslemere East & Grayswood		6 4 9 9	4.04	•
39	6 Critchmere & Shottermill	4,618	6,182	1.34	3
40	7 Critchmere & Shottermill				
41	8 Critchmere & Shottermill	13,142	17 / 02	1.33	8
		15,142	17,483	1.55	0
	Villages				
42	1 Alfold, Cranleigh Rural & Ellens Gree	1,518	1,864	1.23	1
43	2 Blackheath & Wonersh	1,465	1,825	1.25	1
44	3 Bramley, Busbridge & Hascombe	3,641	5,126	1.41	2
45	4 Bramley, Busbridge & Hascombe				
46	5 Chiddingfold & Dunsfold	3,111	3,992	1.28	2
47	6 Chiddingfold & Dunsfold				
48	7 Elstead & Thursley	3,088	3,930	1.27	2
49	8 Elstead & Thursley				
50	9 Ewhurst	1,664	2,260	1.36	1
51	10 Frensham, Dockenfield & Tilford	3,266	4,167	1.28	2
52	11 Frensham, Dockenfield & Tilford				
53	11 Milford	3,196	4,164	1.30	2
54	12 Milford				
55	12 Shamley Green & Cranleigh North	1,458	1,854	1.27	1
56	13 Witley & Hambledon	3,108	4,263	1.37	2
57	14 Witley & Hambledon				
		25,515	33,445	1.31	16
Summary b	y towns and the village set				
Summary D	Cranleigh	8,698	11,403	1.31	5
	Farnham	31,185	41,168	1.32	18
	Godalming	17,030	22,829	1.34	10
	Haslemere	13,142	17,483	1.33	8
	Villages	25,515	33,445	1.31	16
		95,570	126,328	1.32	57
		-	-		
	Towns	70,055	92,883	1.33	41
	Villages	25,515	33,445	1.31	16
	-	95,570	126,328	1.32	57

	LPP1 resid	ual growth	Projected population					
Voters					Residents		Voters	
per Cllr	Voters	Residents	Voters	Residents	per voter	Cllrs	per Cllr	
1,750	812	1,058	6,063	7,705	1.27	3	2,021	
1,724	533	757	3,980	5,513	1.39	2	1,990	
1,740	1,345	1,815	10,043	13,218	1.32	5	2,009	
1,666	515	702	3,847	5,112	1.33	2	1,924	
1,729	534	755	3,991	5,496	1.38	2	1,996	
1,664	514	741	3,841	5,396	1.40	2	1,921	
1,700	526	706	3,925	5,138	1.31	2	1,962	
2,000	618	858	4,617	6,249	1.35	2	2,309	
1,640	507	680	3,786	4,952	1.31	2	1,893	
1,596	494	654	3,686	4,765	1.29	2	1,843	
1,793	554	697	4,140	5,077	1.23	2	2,070	
1,807	559	760	4,173	5,536	1.33	2	2,086	
1,733	4,822	6,554	36,007	47,722	1.33	18	2,000	
1,574	487	647	3,634	4,708	1.30	2	1,817	
1,945	601	805	4,490	5,862	1.31	2	2,245	
1,410	436	670	3,255	4,881	1.50	2	1,627	
1,902	588	804	4,391	5,853	1.33	2	2,195	
1,686	521	709	3,893	5,160	1.33	2	1,947	
1,703	2,633	3,634	19,663	26,463	1.35	10	1,966	
1,668	516	732	3,851	5,327	1.38	2	1,925	

1,730	802	1,068	5,991	7,774	1.30	3	1,997
1,539	714	984	5,332	7,166	1.34	3	1,777
1,000	,1,	501	5,552	,,100	1.51	5	1,777
1,643	2,032	2,783	15,174	20,266	1.34	8	1,897
1,518	235	297	1,753	2,161	1.23	1	1,753
1,465	227	291	1,692	2,116	1.25	1	1,692
1,821	563	816	4,204	5,942	1.41	2	2,102
1,556	481	636	3,592	4,628	1.29	2	1,796
1,544	477	626	3,565	4,556	1.28	2	1,783
1,664	257	360	1,921	2,620	1.36	1	1,921
1,633	505	663	3,771	4,830	1.28	2	1,885
1,598	494	663	3,690	4,827	1.31	2	1,845
1,458	225	295	1,683	2,149	1.28	1	1,683
1,554	481	679	3,589	4,942	1.38	2	1,794
1,595	3,945	5,325	29,460	38,770	1.32	16	1,841
1,740	1,345	1,815	10,043	13,218	1.32	5	2,009
1,733	4,822	6,554	36,007	47,722	1.33	18	2,000
1,703	2,633	3,634	19,663	26,463	1.35	10	1,966
1,643	2,032	2,783	15,174	20,266	1.34	8	1,897
1,595	3,945	5,325	29,460	38,770	1.32	16	1,841
1,677	14,776	20,112	110,346	146,440	1.33	57	1,936
1 700	10 001	14 707	00.000	107 670	1 22	A 4	1 072
1,709	10,831	14,787 5 225	80,886 20,460	107,670	1.33	41 16	1,973 1 841
<u> </u>	3,945 14,776	5,325 20,112	29,460 110,346	38,770 146,440	1.32 _ 1.33	16 57	<u>1,841</u> 1,936
1,077	14,//0	20,112	110,340	140,440	1.55	10	1,900

### WBC VOTER, RESIDENT AND COUNCILLOR ANALYSIS

Local Plan Part 1						
Minimum Housing Target		11,210				
Completion to 1 April 2020		2,501				
Completion since		500				
Balance required	_	8,209				
Population impact			Voters		Residents	
Planned housing mix		Units	per unit	Voters	per unit	Residents
One bedroom	20%	1,642	1	1,642	1	1,642
Two bedroom	30%	2,463	2	4,925	2	4,925
Three bedroom	35%	2,873	2	5,746	3	8,619
Four+ bedroom	15%	1,231	2	2,463	4	4,925
	=	8,209	_	14,776	=	20,112
2021 population				95,570		126,328
2032 population (projected)				110,346		146,440
Growth				15%		16%

1.36